

First Quarter 2021 Financial Results

Safe Harbor Statement

The Private Securities Litigation Reform Act of 1995, as amended, (the "Act") provides protection from liability in private lawsuits for "forward-looking" statements made by public companies under certain circumstances, provided that the public company discloses with specificity the risk factors that may impact its future results. The Company wants to take advantage of the "safe harbor" provisions of the Act. Certain statements made during this presentation are forward-looking statements under the Act. Except for historical financial and business performance information, statements made during this presentation should be considered forward-looking as referred to in the Act. Much of the information that looks towards future performance of the Company is based on various factors and important assumptions about future events that may or may not actually come true, including the impacts on our business due to the unknown severity and duration of the COVID-19 outbreak. As a result, operations and financial results in the future could differ materially and substantially from those discussed in the forward-looking statements made during this presentation. Certain risks and uncertainties are detailed from time to time in the Company's filings with the United States Securities and Exchange Commission ("SEC"). You are strongly urged to review all such filings for a more detailed discussion of such risks and uncertainties. The Company's SEC filings are available at no charge at www.sec.gov and at the Company's website at investor.theodpcorp.com.

During portions of today's presentation, the Company may refer to results which are non-GAAP financial measures. A reconciliation of GAAP to non-GAAP financial measures is available on the Company's website at investor. These measures exclude charges or credits not indicative of core operations and the tax effects of these items, which may include but not be limited to merger integration, restructuring, acquisition costs, asset impairments, loss on extinguishment of modification of debt and executive transition costs. The exact amount of these charges or credits are not currently determinable but may be significant. Accordingly, the Company is unable to provide GAAP measures or equivalent reconciliations from GAAP to non-GAAP for these financial measures.



Gerry Smith

Chief Executive Officer



1Q21: Remaining True to ODP's Strategic Tenets; 5C Culture; Execution



1Q21: Significant Accomplishments

Maintained Safety Measures for Associates & Customers

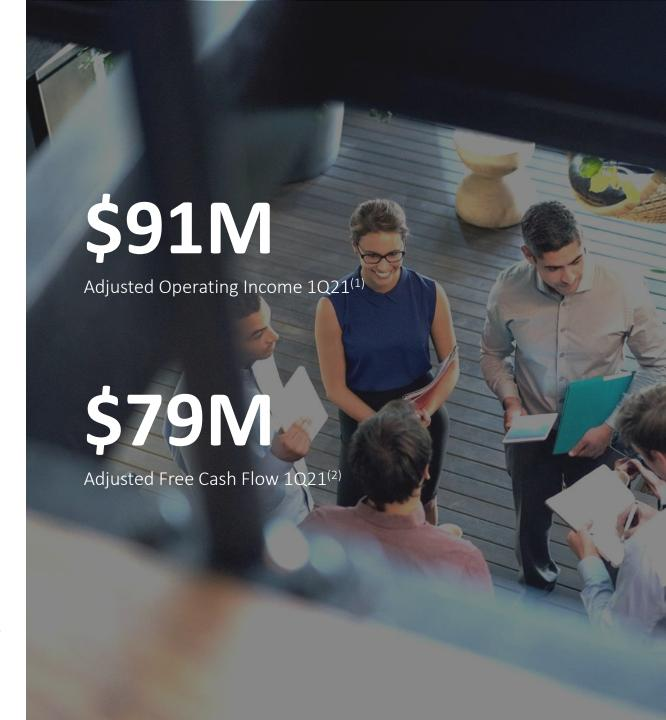
- ✓ Drove Solid Operating Results & Strong Free Cash Flow Despite COVID-19 Challenges
- ✓ Made Significant Progress on B2B Evolution & Digital Transformation
- Announced Plan to Unlock Shareholder Value Through Spin-Off of B2B Businesses, Creating Two Independent, Publicly Traded Companies
- Established New \$300 Million Share Repurchase Authorization

Drove Solid Operating Results & Free Cash Flow

Low-cost model and balanced ecosystem drove performance!

- Challenges related to COVID persisted during the quarter along with adverse weather challenges in the Southwest
- Low-cost model, Maximize B2B plan, and ecosystem helped partially offset COVID and weather-related impacts
- Overall value proposition meeting customer needs in multiple environments
- Trends improved throughout the quarter supporting stronger second-half thesis
- (1) Non-GAAP financial measure. A reconciliation of GAAP to non-GAAP financial measures can be found at investor.theodpcorp.com.
- (2) As used in this presentation, Adjusted Free Cash Flow is defined as free cash flow excluding cash charges associated with the Company's Maximize B2B Restructuring Plan and its Business Acceleration Program. Adjusted Free Cash Flow is a non-GAAP financial measure. A reconciliation of GAAP to non-GAAP financial measures can be found at investor.theodpcorp.com.







Retail: Continues to Deliver Strong Performance

Strong demand for BOPIS offering

New operating model and retail footprint optimization driving strong operating results

- Sales/shopper up offsetting lower traffic
- 15% increase in operating income; new operating model and efficiencies
- Buy On-Line Pick-Up in Store (BOPIS) up 35%
- Beginning to see higher core product mix

BSD: Positioning for Return to Work & the Classroom

COVID-19 and weather impact business, but trends improving

- Contract channel impacted by COVID-19
- Business and Education sector trends beginning to improve

Supporting customers in all environments

- Supporting work/learn from home initiatives; growth in Tech/Furniture
- Increases in sales through eCommerce channel
- Adjacency penetration: 44% of total BSD revenue

Growing pipeline for future

- Net new customer wins positioning for future
- Trusted supply chain partner
- Preparing for "return to office and return to classroom"


Leveraging low-cost model, product breadth and supply chain flexibility



Pipeline of new customers improving



Improving pace of business/school re-openings support 2nd half growth



CompuCom: Positioning for the Future

Addressing COVID challenges; positioning for future growth

- Continuing to support customers through the pandemic
- Well positioned to support "future of work"
- Sales YOY impacted by COVID and malware incident

Addressed malware incident; working to grow pipeline

- Worked closely with customers through malware incident
- Malware incident impacted top-line and incurred cost to remediate/address incident
- Restored services to all customers
- Strengthened systems with enhanced security measures

Continuing to make progress on plans for value maximizing sale

Strong Progress on B2B Pivot & Digital Transformation



BuyerQuest

New technology platform business integrated BuyerQuest
Leading procure-to-pay (P2P) platform
New Customer Launches
Growing Pipeline and Interest

Advanced collaboration with Microsoft

Successful technical demonstration at industry conference Preparing for launch to Business Central customer later in year

Working closely with suppliers

Growing interest from supplier community

Broad capabilities and reach on new digital platform





Update on Staples Proposed Offer

David Bleisch, EVP and Chief Legal & Administrative Officer



Maximizing Shareholder Value Through Separation of ODP

Gerry Smith, Chief Executive Officer



Separation Creates Two, Highly Focused, Publicly-traded Companies





V

Spin-off

Office Depot Corporation

A leading B2C brand and provider of business products and services, consisting of:

Office Depot Office Max Retail Stores

Direct Channel (officedepot.com)

Key capabilities and assets also include:

Merchandising

Marketing

NewCo

A leading B2B distribution business and business commerce platform, consisting of:

US Core Contract B2B Digital Platform Business (includes BuyerQuest)

Grand & Toy and Federation

CompuCom*

Key capabilities and assets also include:

Supply Chain Assets

Procurement & Sourcing



Unlocking Value for all Stakeholders

CUSTOMERS

Increase focus on the unique needs of differing customer bases through aligned go-to market strategies and approach to innovation

Build new capabilities to improve customer experience

INVESTORS

Execute capital investments to **maximize valuations** and better **align with shareholder specific return profiles** across income and growth

Pursue value creation strategies that allow for more targeted investment opportunities

TEAM

Attract and hire talent that is motivated by the specific mission of each entity and provide greater advancement opportunities

Optimize the skill mix to fit the unique needs of each business

Empower team to have more focused business strategy and goal

Key Separation Details



SEPARATION STRUCTURE

The separation is expected to occur through a **tax-free stock dividend** of NewCo to ODP's shareholders

NewCo name, Board, and Management
Teams will be announced at a future
date



TIMING

The separation will be completed in the **first half of 2022** subject to customary conditions including final Board approval



AGREEMENTS

ODP expects to maintain ties with NewCo in areas where leveraging combined scale is mutually beneficial (e.g., product sourcing and supply chain)



1Q21 Financial Overview

Anthony Scaglione, EVP & Chief Financial Officer



First Quarter 2021 Summary

First Quarter		
(\$ in millions, except per share amounts)	2021	2020
Sales	\$2,366	\$2,725
Operating Income	\$55	\$80
Adjusted Operating Income (1)	\$91	\$108
Net Income	\$53	\$45
Diluted Earnings Per Share (2)	\$0.95	\$0.84
Adjusted Earnings per share (diluted) (2)	\$1.21	\$1.21
Adjusted EBITDA (1)	\$138	\$157
Operating Cash Flow	\$86	\$188
Free Cash Flow (3)	\$73	\$163
Adjusted Free Cash Flow (4)	\$79	\$173

- COVID-19 challenges and adverse weather
- Low-cost model, Maximize B2B plan, diverse channels to market helped to address challenges
- Lower SG&A helped drive solid adjusted operating results
 - Adjusted operation income of \$91 million; adjusted EBITDA of \$138 million
- Finished quarter with stronger momentum

⁽¹⁾ Non-GAAP financial measure. A reconciliation of GAAP to non-GAAP financial measures can be found at investor.theodpcorp.com.

⁽²⁾ After obtaining shareholder approval on May 11, 2020, the Company's Board of Directors determined to set a reverse stock split ratio of 1-for-10 for a reverse stock split of the Company's outstanding shares of common stock, and a reduction in the number of authorized shares of the Company's common stock by a corresponding ratio. The reverse stock split was effective on June 30, 2020. All share and per share amounts in this presentation have been retroactively adjusted for the prior period presented to give effect to this reverse stock split.

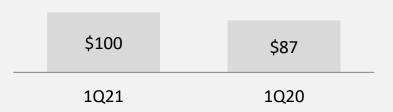
⁽³⁾ As used in this presentation, Free Cash Flow is defined as cash flow from operating activities less capital expenditures. Free cash flow is a non-GAAP financial measure. A reconciliation of GAAP to non-GAAP financial measures can be found at investor.theodpcorp.com.

⁽⁴⁾ As used in this presentation, Adjusted Free Cash Flow is a non-GAAP financial measure. A reconciliation of GAAP to non-GAAP financial measures can be found at investor, theodocorp.com.

Retail Division – 1Q21



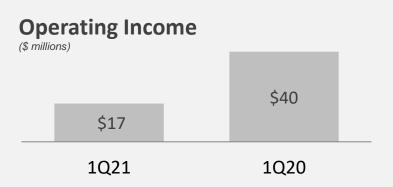
Operating Income (\$ millions)



- Labor model improvements; cost efficiencies; and omni-channel flexibility drove performance
- 1Q21 reported sales declined 10% versus 1Q20 driven by store closures
 - Sales decline related to planned store closures 149 fewer retail outlets compared to the prior year; and lower store traffic
 - Strong omni sales; 35% increase in BOPIS; Higher sales per shopper
- 1Q21 operating income of \$100 million versus \$87 million in 1Q20
 - 210 bps margin improvement as a percentage of sales in quarter
 - Lower SG&A; lower operating lease costs; improvement in distribution and inventory management costs

Business Solutions Division – 1Q21





Sales impacted by conditions caused by COVID-19 primarily impacting Contract channel

- Reported sales of \$1.1 billion, down 16% versus 1Q20
- Contract channel demand impacted by school/business closures due to pandemic; Partially offset by increase in demand in eCommerce channel

Adjacency categories continued strong demand

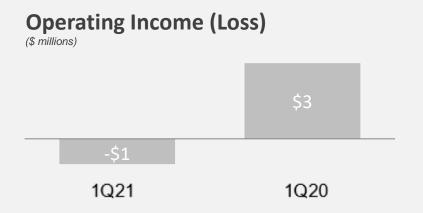
- 44% of total BSD revenue in the quarter
- Strong work/learn-from-home category demand

Operating income of \$17 million versus \$40 million in 1Q20

- Margins impacted by flow through impact of lower sales and product mix
- Lower SG&A from cost efficiency programs
- Exited quarter with strong momentum

CompuCom Division – 1Q21





Reported sales of \$196 million versus \$235 million in prior year period

- COVID-19 impacts and other factors resulting in lower service volumes
- Revenue also impacted by malware incident

Operating income (Loss) of \$(1) million versus \$3 million in prior year period

- Flow through impact related to lower sales due to COVID-19 outbreak
- Cost reduction efforts helping to partially offset

Largely addressed malware incident and restored service

- Services restored; pipeline intact
- \$10 million in costs related to restoring service; recognized in SG&A at ODP corporate entity

Refocusing on growth

- Leveraging core strengths to growth blue chip customer base
- Growing pipeline
- Plans for value-maximizing sale process continues

Balance Sheet / Cash Flow Highlights*

Strong Available Liquidity	 Total available liquidity of approximately \$1.7 billion at end of 1Q21 \$946 million available credit under asset-based lending facility \$753 million in cash and cash equivalents \$367 million in total debt
Operating Cash Flow	 Operating cash flow of \$86 million in 1Q21 Included \$6 million of restructuring costs Higher working capital usage relative to prior year period
Capital Expenditures & Other	Capital expenditures of \$13 million in 1Q21 Lower investment requirements for retail operations; continued investments in B2B platform and digital transformation
Adjusted Free Cash Flow*	Adjusted Free Cash Flow of \$79 million in 1Q21 Surpassed internal plan

^{*} Free Cash Flow is a non-GAAP financial measure and is defined as cash flow srom operating activities less capital expenditures. Adjusted Free Cash Flow is a non-GAAP financial measure and is defined as free cash flow excluding cash charges associated with the Company's Maximize B2B Restructuring Plan and its Business Acceleration Program. A reconciliation of GAAP to non-GAAP financial measures can be found at investor. theodocorp.com.



Q&A